# Product data sheet Characteristics

# RXM4AB1B7

# Miniature Plug-in relay - Zelio RXM 4 C/O 24 V AC 6 A

Product availability: Stock - Normally stocked in distribution facility



Price\*: 6.00 USD



#### Main

Widiri		<u> </u>
Range of product	Zelio Relay	7
Series name	Miniature	9
Product or component type	Plug-in relay	‡ *
Device short name	RXM	
Contacts type and composition	4 C/O	
[Uc] control circuit voltage	24 V AC, 50/60 Hz	)
[Ithe] conventional enclosed thermal current	6 Aat -40131 °F (-4055 °C)	in or in the state of the state
Status LED	Without	
Control type	Lockable test button	•
Utilisation coefficient	20 %	9

### Complementary

Shape of pin	Flat
[Ui] rated insulation voltage	250 V conforming to IEC 300 V conforming to UL 300 V conforming to CSA
[Uimp] rated impulse withstand voltage	2.5 kV for 1.2/50 μs
Contacts material	AgNi
[le] rated operational current	3 A at 28 V DC (NC) conforming to IEC 3 A at 250 V AC (NC) conforming to IEC 6 A at 28 V DC (NO) conforming to IEC 6 A at 250 V AC (NO) conforming to IEC 6 A at 277 V AC conforming to UL 8 A at 30 V DC conforming to UL
Maximum switching voltage	250 V conforming to IEC
Load current	6 A at 250 V AC 6 A at 28 V DC

Maximum switching capacity	1500 VA/168 W
Minimum switching capacity	170 mW at 10 mA, 17 V
Operating rate	<= 18000 cycles/hour no-load <= 1200 cycles/hour under load
Mechanical durability	10000000 cycles
Electrical durability	100000 cycles resistive load
Average consumption	1.2 VA 60 Hz
Average coil consumption in VA	1.2 at 60 Hz
Drop-out voltage threshold	>= 0.15 Uc
Operating time	20 ms
Reset time	20 ms
Average resistance	180 Ohm at 20 °C +/- 15 %
Rated operational voltage limits	19.226.4 V AC
Safety reliability data	B10d = 100000
Protection category	RT I
Operating position	Any position
Product weight	0.08 lb(US) (0.037 kg)
Device presentation	Complete product

## Environment

LITTIONICITE		
Dielectric strength	1300 V AC between contacts with micro disconnection insulation 2000 V AC between coil and contact with reinforced insulation 2000 V AC between poles with basic insulation	
Product certifications	RoHS CE GOST Lloyd's REACH CSA UL	
Standards	CSA C22.2 No 14 EN/IEC 61810-1 UL 508	
Ambient air temperature for storage	-40185 °F (-4085 °C)	
Ambient air temperature for operation	-40131 °F (-4055 °C)	
Vibration resistance	3 gn (f = 10150 Hz), amplitude +/- 1 mm (on 5 cycles in operation) 5 gn (f = 10150 Hz), amplitude +/- 1 mm (on 5 cycles not operating)	
IP degree of protection	IP40 conforming to EN/IEC 60529	
Shock resistance	10 gn in operation 30 gn not operating	
Pollution degree	2	
-		

## Ordering and shipping details

0 11 0	
Category	21127 - ZELIO ICE CUBE RELAYS
Discount Schedule	CP2
GTIN	00785901646099
Nbr. of units in pkg.	10
Package weight(Lbs)	8.000000000000002E-2
Returnability	Υ
Country of origin	CN

### Offer Sustainability

Sustainable offer status	Green Premium product	
RoHS (date code: YYWW)	Compliant - since 0801 - Schneider Electric declaration of conformity  Schneider Electric declaration of conformity	
REACh	Reference not containing SVHC above the threshold	

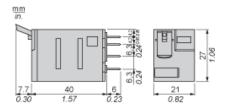
### Reference not containing SVHC above the threshold

Product environmental profile	Available
Product end of life instructions	Need no specific recycling operations
Contractual warranty	
Warranty period	18 months

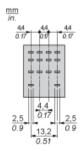
# Product data sheet Dimensions Drawings

# RXM4AB1B7


### Dimensions

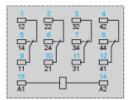


Pin Side View



## Wiring Diagram





Symbols shown in blue correspond to Nema marking.

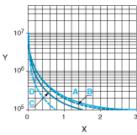
# Product data sheet Performance Curves

# RXM4AB1B7

#### **Electrical Durability of Contacts**

Durability (inductive load) = durability (resistive load) x reduction coefficient.

#### Resistive AC load

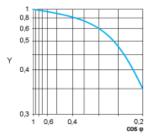


X Switching capacity (kVA)

Y Durability (Number of operating cycles)

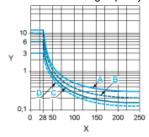
A RXM2AB•••
B RXM3AB•••
C RXM4AB•••
D RXM4GB•••

Reduction coefficient for inductive AC load (depending on power factor cos φ)



Y Reduction coefficient (A)

Maximum switching capacity on resistive DC load



X Voltage DC
Y Current DC
A RXM2AB•••
B RXM3AB•••
C RXM4AB•••
D RXM4GB•••

Note: These are typical curves, actual durability depends on load, environment, duty cycle, etc.